
## Unlock the Power of PowerPoint with VSTO: A Comprehensive Guide

In today's competitive business landscape, creating captivating and persuasive PowerPoint presentations is crucial for success. Visual Studio Tools for Office (VSTO) offers a powerful platform to elevate your presentations to new heights, empowering you with the ability to automate tasks, customize features, and integrate data seamlessly.



#### **VSTO:** Using C# to Create PowerPoint Presentations

by Noel Jones

★★★★★ 5 out of 5

Language : English

File size : 4738 KB

Text-to-Speech : Enabled

Enhanced typesetting: Enabled

Print length : 252 pages

Screen Reader : Supported



#### What is VSTO?

VSTO is a Microsoft development toolset that allows you to build custom add-ins and solutions for Microsoft Office applications, including PowerPoint. With VSTO, you can extend the functionality of PowerPoint, unlocking a wide range of possibilities for presentation development.

#### **Benefits of Using VSTO for PowerPoint Presentations**

- Automation: Automate repetitive tasks, such as creating slides, adding text and graphics, and applying formatting, saving you time and effort.
- **Customization:** Create custom menus, toolbars, and buttons to enhance user experience and simplify presentation navigation.
- Interactivity: Add interactive elements to your presentations, such as buttons, drop-down lists, and charts that respond to user input, making presentations more engaging.
- Data-Driven Presentations: Connect your presentations to external data sources, such as Excel spreadsheets or SQL databases, to create dynamic, data-driven presentations that update automatically with real-time information.
- Collaboration: Enable collaboration among multiple users, allowing them to simultaneously edit and update presentations, streamlining the presentation development process.

#### **Step-by-Step Guide to Using VSTO for PowerPoint**

Getting started with VSTO for PowerPoint is a straightforward process:

- Install Visual Studio with the VSTO extension.
- 2. Create a new VSTO PowerPoint project.
- 3. Write your custom code to extend PowerPoint's functionality.
- 4. Build and deploy your add-in.

#### **Examples of VSTO PowerPoint Solutions**

Here are some real-world examples of how VSTO can be used to enhance PowerPoint presentations:

- Automated slide creation: Generate slides based on data from a database or Excel spreadsheet, automatically populating text and graphics.
- Interactive navigation: Create custom navigation menus and buttons to guide users through the presentation, providing a seamless and intuitive experience.
- Real-time data visualization: Link your presentations to live data sources, such as stock prices or sales figures, to create dynamic charts and graphs that reflect the latest information.
- Collaboration tools: Enable multiple users to simultaneously access and edit presentations, tracking changes and facilitating seamless collaboration.
- Presentation delivery enhancements: Control slide transitions, add custom animations, and embed videos or external content to create visually stunning and engaging presentations.


#### **Getting Support and Resources**

If you encounter any challenges or need additional guidance, there are numerous resources available to assist you:

 Microsoft Documentation: Microsoft provides comprehensive documentation on VSTO development, including tutorials and reference materials.

- Online Forums: Engage with other VSTO developers on forums and ask questions or share your knowledge.
- VSTO Community: Join the VSTO community to connect with experts and stay up-to-date with the latest developments.

By embracing VSTO for PowerPoint presentations, you unlock a world of possibilities to create dynamic, interactive, and data-driven presentations that will Captivate your audience and drive your business goals forward. Whether you are a seasoned developer or a beginner looking to enhance your presentation skills, VSTO empowers you to take your PowerPoint presentations to the next level.



#### **VSTO:** Using C# to Create PowerPoint Presentations

by Noel Jones

★★★★★ 5 out of 5

Language : English

File size : 4738 KB

Text-to-Speech : Enabled

Enhanced typesetting: Enabled

Print length : 252 pages


Screen Reader : Supported





# Dive into the Enchanting World of "Crazy Like Fox": A Heartwarming and Unforgettable Story Set in the Quaint Town of Fox Crossing, Maine

Prepare yourself for a literary adventure that will transport you to the picturesque town of Fox Crossing, Maine, where secrets are buried deep beneath the surface of...



### **Unlock the Elegance of Daffodil Lace: An Immersive Guide to Filet Crochet Mastery**

: A Tapestry of Delicate Threads Imagine the ethereal beauty of a daffodil field in full bloom, its delicate petals swaying gracefully in the breeze....